



DATA AS OF **31 DECEMBER 2024**

INDEX	CLOSE		P/E		
		± IN MONTH	± 2024 YTD	± IN 2023	AVERAGE
SHCOMP SSE Composite	3 351.76	+0.8%	+12.7%	-3.7%	13.30
STAR 50 SSE Star Market	988.93	-1.8%	+16.2%	-11.2%	40.94
SZI SZSE Component	10 414.61	-1.9%	+9.3%	-13.5%	24.00
ChiNext SZSE ChiNext	2 141.60	-3.7%	+13.4%	-19.4%	36.05
SHSZ300 CSI 300	3 934.91	+0.5%	+14.8%	-11.4%	13.10
HSI HKEx Hang Seng	20 059.95	+3.3%	+17.1%	-13.8%	11.75

SHCOMP

SSE Composite, dynamics starting 01 January



SZI

SZSE Component, dynamics starting 01 January



STAR 50

Star Market Index, dynamics starting 01 January



ChiNext

SZSE ChiNext, dynamics starting 01 January





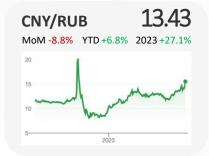


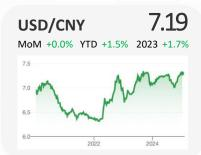
DATA AS OF **31 DECEMBER 2024**TURNOVER IN **DECEMBER 2024**

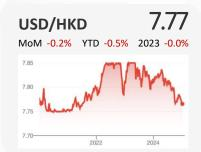
BOARDS	MKT CAP	AVG DAILY TRNVR OVER MONTH, USD BN	NUMBER OF LISTED		IPOs	
DOANDS	USD TRLN	± MoM OVER 2023 AVG	COMPANIES	STOCKS	2024 YTD	2023
SSE Shanghai Stock Exchange	7.29	88.1 -18.7% +68.3%	2 278	2 317	32	103
MAIN BOARD	6.41	72.1 -19.7% +67.2%	1 697	1 736	17	36
STAR MARKET	0.88	16.0 -13.9% +73.3%	581	581	15	67
SZSE Shanghai Stock Exchange	4.60	133.4 -16.7% +85.3%	2 852	2 886	45	133
MAIN BOARD	2.86	72.8 -15.2% +79.2%	1 487	1 521	7	23
CHINEXT	1.73	60.5 -18.4% +93.2%	1 365	1 365	38	110
BSE Beijing Stock Exchange	0.07	3.0 -45.9% +604.1%	265	265	23	77
TOTAL	11.96	224.5 -18.1% +79.9%	5 395	5 468	100	313

© CURRENCY

DATA AS OF **31 DECEMBER 2024**









DATA AS OF **31 DECEMBER 2024**

CATEGORY	YIELI	PBOC (CENTRAL BANK)			
	3-MONTHS	1-YEAR	5-YEAR	10-YEAR	BASE RATE
Government bonds	0.9436% -0.4268	1.0934% -0.2793	1.4188% -0.2404	1.6778% -0.3426	expectations: ↓
AAA, spread / ± MoM	0.6841% 0.1693	0.5899% 0.0460	0.4597% -0.0863	0.4453% 0.0955	3.10% since 21.10.2024
AA+, spread / ± MoM	0.7840% 0.1892	0.6900% 0.0611	0.6097% -0.0663	0.6803% 0.0705	PREVIOUSLY 3.35% from 22.07.2024



P/E BY INDUSTRY

DATA AS OF **31 DECEMBER 2024**

total shares INDUSTRY		SSE	SZSE AVERAGE P/E			
		AVERAGE P/E ± MoM 2024 YTD	MAIN BOARD ± MoM 2024 YTD	CHINEXT ± MoM 2024 YTD		
AGRICULTURE AND TIMBER	44	38.47 ¹⁴ -4.6% -22.3%	13.80 ²¹ -5.5% -41.8%	26.17 ⁹		
MINING	84	11.80 ⁵³ +0.7% +29.7%	14.56 ²⁶ -5.6% +26.9%	326.30 ⁵		
MANUFACTURING	3 460	25.61 ^{1 458} -3.7% +11.9%	21.76 ^{1 027} -0.0% +11.3%	33.03 ⁹⁷⁵ -2.2% +13.8%		
UTILITIES	145	18.77 +0.8% -6.7%	17.20 ⁵⁴ +1.7% -3.3%	34.12 -2.8% +91.8%		
CONSTRUCTION	105	6.63 54 -3.1% +4.4%	13.49 ³⁸ -3.9% -17.0%	51.76 ¹³ -9.1% -17.2%		
WHOLESALE & RETAIL TRADE	194	18.44 91 -3.3% +37.7%	22.64 ⁷⁰	45.20 ³³ -4.1% -3.7%		
TRANSPORT	113	16.18 ⁷⁸	20.76 ³² +16.4% +20.6%	24.76 -12.8% +0.7%		
HOTELS & CATERING	9	24.84 ⁴ -4.2% -85.0%	86.41 ⁴	163.20 ¹		
INFORMATION TECHNOLOGY	419	33.80 ¹⁶⁰ -2.2% -0.6%	44.87 ⁷⁶ -4.1% +16.5%	58.08 ¹⁸³ -3.4% -1.5%		
FINANCIALS	124	8.53 +0.8% +37.8%	11.01 ³⁴ -2.5% +24.4%	64.58 ³		
REAL ESTATE	96	18.13 ⁴⁹ -8.7% +57.1%	19.02 ⁴⁶ -9.2% +83.6%	69.20 ¹		
BUSINESS SERVICES	79	12.14 ²⁷ -4.2% -48.1%	24.33 ³⁵ -3.5% -0.6%	49.20 ¹⁷ -6.2% +20.3%		
RESEARCH & DEVELOPMENT	103	21.82 ³⁶ -5.5% -21.1%	33.72 ¹¹ -4.8% +24.3%	41.32 ⁵⁶ -8.3% +14.7%		
ENVIRONMENTAL PROTECTION	92	19.89 ³⁶ -3.3% +38.6%	13.62 ²³ -4.5% -34.5%	27.36 ³³ -11.6% +30.7%		
EDUCATION	12	22.16 ⁵ -6.5% -26.3%	24.39 ⁴ -2.2% -51.5%	36.04 ³ +12.0% +33.8%		
PUBLIC HEALTH	19	28.60 ⁴	72.63 ⁸ -5.7% -65.5%	35.65 ⁷ -9.8% -24.2%		
MEDIA AND CULTURE	55	13.77 ³⁰ -5.6% -18.7%	11.88 ⁹ -1.8% -46.8%	65.19 ¹⁶		
CONGLOMERATES	6	127.96 ³ -10.5% +477.2%	44.41 ³ -26.4% +57.9%			
AVERAGE FOR EXCHANGE		13.30 +1.8% +21.9%		24.00 6 +11.1%		



GROWTH LEADERS

DATA AS OF **31 DECEMBER 2024**

STOCK		COMPANY NAME	DYNAMICS				
CODE		COMI ANT NAME	CLOSE, CNY	OVER MONTH	2024 YTD		
SSE – SHANGHAI STOCK EXCHANGE							
600715	*ST文投	Cultural Investment Holdings	2.25	+123.84%	+85.13%		
600793	宜宾纸业	Yibin Paper Industry	23.23	+77.74%	+99.06%		
SZSE – SHENZHEN STOCK EXCHANGE							
000759	中百集团	Zhongbai Holdings Group	13.08	+215.94%	+200.69%		
301600	慧翰股份 Flaircomm Microelectronics		196.6	+166.22%	+193.43%		

MOST DECLINED

DATA AS OF **31 DECEMBER 2024**

STOCK		COMPANY NAME		DYNAMICS			
CODE			CLOSE, CNY	OVER MONTH	2024 YTD		
SSE – SHANGHAI STOCK EXCHANGE							
603366	日出东方	Solareast Holdings	11.71	-46.24%	+87.96%		
688090	瑞松科技	Guangzhou Risong Intelligent Technology Holding	35.52	-45.25%	+53.01%		
SZSE – SHENZHEN STOCK EXCHANGE							
300108	*ST吉药	Ji Yao Holding Group	1.28	-43.86%	-60.62%		
300822	贝仕达克	Shenzhen Bestek Technology	20.65	-39.62%	+76.61%		



The information contained in this document cannot be considered as a public offering, solicitation or invitation to purchase or dispose of any securities, other financial instruments, or to execute any transactions therewith. The above information is not a promotion of any securities or financial market opportunities and cannot be considered as a guarantee or promise of future returns, risk levels, costs or any other investment performance. Past performance of investments does not determine or indicate any future performance. You should evaluate all relevant risks and rewards, tax, legal and other potential consequences of entering any transaction, as well as your personal willingness to accept such risks prior to making any investment decision. All information in this document is published solely for information purposes. Caderus Broker Ltd has reason to believe that all the above information is valid as of the date of publication, however Caderus Broker Ltd cannot and does not accept any responsibility for any possible losses or damages directly or indirectly related to the use of this information.

2025 © CADERUS BROKER LTD PAGE 4/4